

November 11, 2022

TO: Legal Counsel

News Media

Salinas Californian

El Sol

Monterey County Herald Monterey County Weekly

KION-TV

KSBW-TV/ABC Central Coast

KSMS/Entravision-TV

The next regular meeting of the <u>PERSONNEL</u>, <u>PENSION AND INVESTMENT COMMITTEE - COMMITTEE OF THE WHOLE</u> of the <u>SALINAS VALLEY MEMORIAL HEALTHCARE SYSTEM</u> will be held <u>TUESDAY</u>, <u>NOVEMBER 15</u>, 2022, <u>AT 12:00 P.M.</u>, <u>DOWNING RESOURCE CENTER</u>, <u>ROOMS A</u>, <u>B</u>, & <u>C</u>, <u>SALINAS VALLEY MEMORIAL HOSPITAL</u>, <u>450 E. ROMIE LANE</u>, <u>SALINAS</u>, <u>CALIFORNIA</u> or via <u>TELECONFERENCE</u> (visit symh.com/virtualboardmeeting for Access Information).

Pursuant to SVMHS Board Resolution No. 2022-16, Assembly Bill 361, and guidance from the Monterey County Health Department in response to concerns regarding COVID-19, Board Members of Salinas Valley Memorial Healthcare System, a local health care district, are permitted to participate in this duly noticed public meeting via teleconference and certain requirements of The Brown Act are suspended.

Pete Delgado

President/Chief Executive Officer

Committee Members: Regina M. Gage, Chair; Richard Turner, Vice Chair; Pete Delgado, President/CEO; Augustine Lopez, Chief Financial Officer; Michelle Childs, Chief Human Resources Officer; Glenn Berry, MD, Medical Staff Member; Tony Redmond, Community Member

PERSONNEL, PENSION AND INVESTMENTS COMMITTEE NOVEMBER 2022 - COMMITTEE OF THE WHOLE SALINAS VALLEY MEMORIAL HEALTHCARE SYSTEM

TUESDAY, NOVEMBER 15, 2022, 12:00 P.M.
DOWNING RESOURCE CENTER, ROOMS A, B & C
SALINAS VALLEY MEMORIAL HOSPITAL
450 E. ROMIE LANE, SALINAS, CALIFORNIA
or via TELECONFERENCE

(Visit symh.com/virtualboardmeeting for Access Information)

Pursuant to SVMHS Board Resolution No. 2022-16, Assembly Bill 361, and guidance from the Monterey County Health Department in response to concerns regarding COVID-19, Board Members of Salinas Valley Memorial Healthcare System, a local health care district, are permitted to participate in this duly noticed public meeting via teleconference and certain requirements of The Brown Act are suspended.

AGENDA

- 1. Call to Order / Roll Call
- 2. Approve Minutes of the Personnel, Pension and Investment Committee Meeting of October 25, 2022 (LAURENT)
 - Motion/Second
 - Action by Committee/Roll Call Vote
- 3. Consider Recommendation to the Board of Directors for Approval of Multiple SVMC Professional Services Agreements for Radiologists to Provide Interventional, Diagnostic, and Mammography Radiology Services to SVMHS. (RAY / RADNER, MD)
 - Staff Report
 - Committee Questions to Staff
 - Public Comment
 - Committee Discussion/Deliberation
 - Motion/Second
 - Action by Committee/Roll Call Vote
- 4. Financial and Statistical Review (LOPEZ)
- 5. Public Input

This opportunity is provided for members of the public to make a brief statement, not to exceed three (3) minutes, on issues or concerns within the jurisdiction of this District Board, which are not otherwise covered under an item on this agenda.

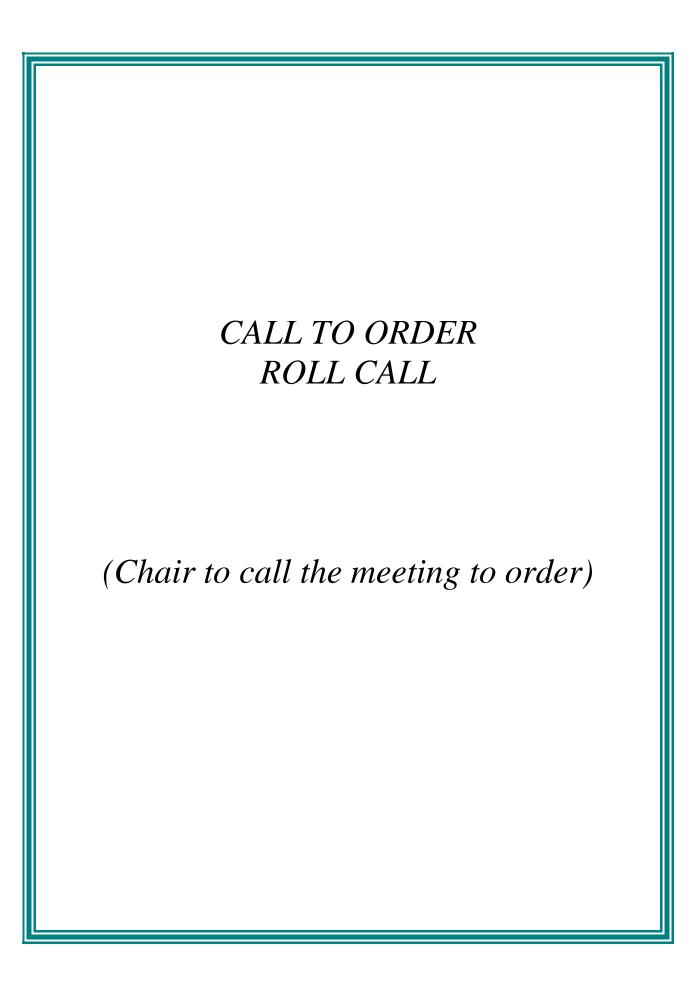
6. Adjournment

The next Personnel, Pension and Investment Committee Meeting is scheduled for **Tuesday**, **December 13**, **2022 at 12:00 p.m.**

This Committee meeting may be attended by Board Members who do not sit on this Committee. In the event that a quorum of the entire Board is present, this Committee shall act as a Committee of the Whole. In either case, any item acted upon by the Committee or the Committee of the Whole will require consideration and action by the full Board of Directors as a prerequisite to its legal enactment.

The Committee packet is available at the Committee Meeting, at www.svmh.com, and in the Human Resources Department of the District. All items appearing on the agenda are subject to action by the Committee.

Requests for a disability related modification or accommodation, including auxiliary aids or services, in order to attend or participate in a meeting should be made to the Board Clerk during regular business hours at 831-755-0741. Notification received 48 hours before the meeting will enable the District to make reasonable accommodations.



SALINAS VALLEY MEMORIAL HEALTHCARE SYSTEM PERSONNEL, PENSION AND INVESTMENT COMMITTEE COMMITTEE OF THE WHOLE MEETING MINUTES OCTOBER 25, 2022

Pursuant to SVMHS Board Resolution No. 2022-13, Assembly Bill 361, and guidance from the Monterey County Health Department in response to concerns regarding COVID-19, Board Members of Salinas Valley Memorial Healthcare System, a local health care district, are permitted to participate in this duly noticed public meeting via teleconference and certain requirements of The Brown Act are suspended.

The Personnel, Pension and Investment Committee convened at 12:01 p.m. in the Downing Resources Conference Center, Rooms A, B & C.

Committee Members Present:

Glenn Berry, MD., Michelle Childs, Pete Delgado, Augustine Lopez, Richard Turner, and Chair Regina Gage.

Committee Members Absent:

Tony Redmond

Other Board Members Present, Constituting Committee of the Whole:

Via Teleconference: Juan Cabrera and Victor Rey

Victor Rey joined the meeting at 12:03 p.m.

A quorum was present, and the meeting was called to order at 12:01 p.m. by Chair Gage.

APPROVAL OF MINUTES FROM THE PERSONNEL, PENSION AND INVESTMENT COMMITTEE MEETING OF SEPTEMBER 19, 2022

Pete Delgado, President/CEO, requested the Personnel, Pension and Investment Committee Meeting approve the minutes of the September 19, 2022 meeting, as presented. This information was included in the Committee packet.

No public input received.

MOTION:

Upon motion by Committee member Delgado and second by Committee member Berry, MD, the minutes of the September 19, 2022 Personnel, Pension and Investment Committee were approved.

Ayes: Committee members: Glenn, MD., Childs, Delgado, Lopez, Tuner, and Chair Gage. Noes: None. Absent: Committee member Redmond; Abstentions: None. Motion Carried.

Page / 1

Personnel, Pension and Investment Committee

(October 25, 2022)

CONSIDER RECOMMENDATION FOR BOARD APPROVAL OF (I) THE FINDINGS SUPPORTING RECRUITMENT OF RIKIN KADAKIA, MD, (II) THE CONTRACT TERMS FOR DR. KADAKIA'S RECRUITMENT AGREEMENT, AND (III) THE CONTRACT TERMS FOR DR. KADAKIA'S CARDIOLOGY PROFESSIONAL SERVICES AGREEMENT.

Stacey Callahan, Physician Services Coordinator, reported that medical staff, hospital executive management identified the recruitment of a physician specializing in cardiology as a recruiting priority for the hospital's service area. Based on the Medical Staff Development Plan, completed by ECG Management Consultants in October 2019, the specialty of cardiology is recommended for recruitment. Additionally, Salinas Valley Memorial Healthcare System (SVMHS) has developed and is growing a structural heart program.

The recommended physician, Rikin Kadakia, MD, received his Doctor of Medicine Degree from the American University of the Caribbean, School of Medicine and completed his Internal Medicine residency at Virginia Tech, Carilion School of Medicine. Dr. Kadakia was Chief Cardiology Fellow at John Oschner Clinic Foundation in New Orleans, and completed his Structural and Peripheral Cardiology Fellowship at Scripps Green Hospital in San Diego. Dr. Kadakia will complete his Interventional Cardiovascular Diseases Fellowship at Scripps in July 2023.

No public input received.

MOTION:

Upon motion by Committee member Delgado and second by Committee member Turner, the Personnel, Pension and Investment Committee recommends the Board of Directors approve:

- (i) the Findings Supporting Recruitment of Rikin Kadakia, MD,
- (ii) the Contract Terms for Dr. Kadakia's Recruitment Agreement, and
- (iii) the Contract Terms for Dr. Kadakia's Cardiology Professional Services Agreement

Ayes: Committee members: Glenn, MD., Childs, Delgado, Lopez, Tuner, and Chair Gage. Noes: None. Absent: Committee member Redmond; Abstentions: None. Motion Carried.

CONSIDER RECOMMENDATION FOR BOARD APPROVAL OF FINDINGS SUPPORTING RECRUITMENT OF INTERNAL MEDICINE PHYSICIANS, AND APPROVAL OF CONTRACT TERMS FOR HOSPITALIST SERVICES WITH SALINAS VALLEY MEDICAL CLINIC.

Stacey Callahan, Physician Services Coordinator, reported that the Hospitalist Program for Salinas Valley Memorial Healthcare System (SVMHS) operates under Salinas Valley Medical Clinic (SVMC). The SVMC Hospitalist Program focuses on increasing patient satisfaction and referring-provider satisfaction, and improved retention of hospitalist physician staff. Due to the growth SVMHS has experienced in the adult daily census at the hospital, the need to recruit and retain hospitalists to the program remains a priority.

No public input received.

MOTION:

Upon motion by Committee member Turner and second by Committee member Delgado, Personnel, Pension and Investment Committee recommends the Board of Directors approve:

- (i) The recruitment of Internal Medicine Physicians to Salinas Valley Medical Clinic Hospitalist Services is in the best interest of the public health of the communities served by the District, and
- (ii) The recruitment benefits and incentives the hospital proposes for these recruitments are necessary in order to relocate and attract appropriately qualified physicians to practice in the communities served by the District.

Personnel, Pension and Investment Committee recommends the Board of Directors approve the contract terms for the following:

(iii) Professional Services Agreement between Salinas Valley Memorial Healthcare System and the two (2) physicians listed in the table above, contracted under a W-2 based professional services agreement.

a. Ashenafi Legesse, MD
 b. Marwan Abdelrahim, MD
 (Incentive Recruitment \$40,000)
 (Incentive Recruitment \$40,000)

(iv) Recruitment Agreement between Salinas Valley Memorial Healthcare System and the two (2) physicians listed in the table above with dollar amounts in the recruitment incentive column.

AYES: Committee members: Glenn, MD., Childs, Delgado, Lopez, Tuner, and Chair Gage. NOES: None. ABSENT: Committee member Redmond. ABSTAINTATIONS: None. Motion Carried.

FINANCIAL AND STATISTICAL REVIEW

Augustine Lopez, Chief Financial Officer, provided a financial and statistical performance review for the month ending August 2022. This information was included in the Committee packet

Key highlights of the financial summary for September 2022 were: (1) Income from operations was \$4.8M with an operating margin of 7.6%, (2) Net income was \$2.6M with a net income margin of 4.1%; (3) Inpatient gross revenues 3%, favorable to the budget; (4) Emergency Department gross revenues were 13% favorable to the budget; (5) Outpatient gross revenues were 20% favorable to the budget in Infusion Therapy, Radiology, Surgery and Cardiology; (6) Payor mix was unfavorable to the budget; (7) Total normalized net patient revenues were \$54.1M, which was favorable to the budget by \$7.3M or 15.5%; (8) Inpatient surgeries were above budget and higher than expected inpatient business; (9) Average daily census was 123, 7% above budget and total admissions were above budget by 16%; (10) Total acute average length of stay (ALOS) Medicare traditional ALOS

CMI adjusted was 1% favorable at 2.31 days with a Case Mix Index if 1.7; (11) Operating revenues were above expenses; (13) Days cash on hand was 338; days of net accounts receivable is 45.

Outpatient Surgeries were 11% (25 cases) above budget at 256; COVID cases decreased to 13 cases, a decrease of 73% over prior month; Patient Observation cases were below budget by 11% at 146.

PUBLIC INPUT

No public input received.

ADJOURNMENT

There being no other business, the meeting was adjourned at 12:30 p.m. The next Personnel, Pension and Investment Committee Meeting is scheduled for **Tuesday**, **November 15**, **2022**, **at 12:00 p.m**.

ATTEST:

Regina M. Gage, Chair Personnel, Pension, and Investment Committee

/es



Board Paper: Personnel, Pension and Investment Committee

Agenda Item: Consider Recommendation to Board of Directors for Approval of the Terms and

Conditions for Professional Services Agreements for Michael Basse, MD, Zachary Zhang,

MD, Brenden Bottari, MD, Amy Lantis Stemerman, MD, and Kristen Wulff, MD

Executive Sponsor: Allen Radner, MD, Chief Medical Officer

Gary Ray, Chief Administrative Officer, SVMC

Date: November 8, 2022

Executive Summary

SVMHS is presently operating under a group Professional Services Agreement with Salinas Valley Radiologists, Inc. (SVR) to provide diagnostic, interventional, and mammography radiology services at Salinas Valley Memorial Hospital (SVMH) and at Salinas Valley Medical Clinics (SVMC). The agreement will expire on December 16, 2022, at 12:00 am. After ongoing negotiations with the group, a number of the SVR physicians expressed interest in contracting individually with SVMHS to provide radiology services through SVMC. Drs. Basse, Bottari, and Zhang will provide interventional and diagnostic radiology services, Dr. Stemerman will provide mammography and diagnostic radiology services, and Dr. Wulff will provide mammography services under individual Professional Services Agreements through SVMC.

SVMC is in the process of recruiting additional diagnostic radiologists and has entered into a teleradiology agreement to provide after-hours teleradiology coverage as well as availability for daytime teleradiology services. SVMC management believes the combination of SVMC radiologists and teleradiology support will continue the high quality radiology services for SVMHS.

PSA Terms and Conditions

The essential terms and conditions for the Professional Services Agreements for Drs. Basse, Bottari, Zhang, Stemerman, and Wulff are as follows:

1. General Terms and Conditions for All PSAs

- ➤ <u>W-2 Reporting</u>. Each Professional Services Agreement (PSA) with the radiologists provides W-2 relationship for IRS reporting requirements.
- ➤ Effective/Start Date. The Effective Date of each PSA is December 1, 2022, with a Start Date of December 16, 2022. The term of each PSA is for a period of two (2) years with early termination provisions.
- Access to SVMHS Health Plan. Physician premium is projected based on fifteen percent (15%) of SVMHS cost for coverage.
- Access to SVMHS 403(b) and 457 Retirement Plans. SVMHS will make a five percent (5%) base contribution to the 403b plan that vests after three years. Based on federal contribution limits this contribution is capped at fifteen thousand two hundred fifty dollars (\$15,250) annually.
- Continuing Medical Education (CME). One (1) week off for Continuing Medical Education (CME) and a two thousand four hundred dollar (\$2,400) annual stipend for CME.
- Professional Liability Insurance. The Radiologists will receive an occurrence based professional liability policy through BETA Healthcare Group.

2. Interventional/Diagnostic Radiology PSA

- > Three radiologists will share full-time coverage for interventional and diagnostic radiology services.
- ➤ Interventional radiologists will provide 24/7 coverage for interventional radiology services one (1) in every three (3) weeks, and shared coverage for diagnostic radiology services with other radiologists and contracted teleradiology service provider.
- ➤ Base compensation is five hundred thousand dollars (\$500,000) per year in addition to fair market value productivity income based on Medical Group Management Association (MGMA) Median for Western Region wRVU compensation for additional diagnostic radiology services.

3. Mammography/Diagnostic Radiology PSA

- One radiologist will provide full-time coverage and one radiologist will provide part-time coverage for mammography services at the Nancy Ausonio Mammography Center. The full-time radiologist will provide additional coverage for diagnostic radiology.
- ➤ Base compensation for the full-time position is five hundred fifty thousand dollars (\$550,000) per year, and base compensation for the part-time position is two hundred seventy-five thousand dollars (\$275,000), in addition to fair market value productivity income based on Medical Group Management Association (MGMA) Median for Western Region wRVU compensation for additional diagnostic radiology services.

Meeting our Mission, Vision, Goals

Strategic Plan Alignment:

Having these radiologists join SVMC is aligned with our strategic priorities for the growth and service pillars. SVMS continues to develop its infrastructure that engages our physicians in a meaningful way, promotes efficiencies in care delivery, and creates opportunities for expansion of services. This integration of the radiologists into SVMC provides the opportunity to better meet the needs of our hospital and clinic patients.

X Service □ People □ Quality □	Finance X	Growth	Community
--------------------------------	-----------	--------	-----------

Financial/Quality/Safety/Regulatory Implications

The compensation proposed in these radiology agreements have been reviewed by independent valuation and compensation consulting firms to confirm that the terms contemplated are fair market value and commercially reasonable.

Recommendation

Administration requests that the Personnel, Pension and Investment Committee recommend to the SVMHS Board of Directors approval of the following:

The Contract Terms and Conditions of the Radiology Professional Services Agreements for Michael Basse, MD, Zachary Zhang, MD, Brenden Bottari, MD, Amy Lantis Stemerman, MD, and Kristen Wulff, MD

Financial Performance Review

October 2022

Augustine Lopez
Chief Financial Officer

Consolidated Financial Summary

For the Month of October 2022 – No Normalizing Items

\$ in Millions	For the Month of October 2022										
						Variance fa	av (unfav)				
		Actual		Budget		\$VAR	%VAR				
Operating Revenue	\$	58.7	\$	57.2	\$	1.5	2.6%				
Operating Expense	\$	58.0	\$	55.9	\$	(2.1)	-3.8%				
Income from Operations*	\$	0.7	\$	1.3	\$	(0.6)	-46.2%				
Operating Margin %		1.1%		2.3%		-1.2%	-52.17%				
Non Operating Income**	\$	(1.5)	\$	1.0	\$	(2.5)	-250.0%				
Net Income	\$	(0.8)	\$	2.3	\$	(3.1)	-134.8%				
Net Income Margin %		-1.4%		4.0%		-5.4%	-135.0%				

Overall unfavorable financial performance was driven by:

Despite a high patient volume month, both in IP and OP, the payor mix was materially unfavorable coupled with a higher utilization of registry cost and overtime labor.

- Total gross revenues were over budget by \$21 million (9%):
 - ✓ However, Medicare and Medi-Cal were over by \$20 million 13% while commercial was at budget.
 - ✓ Inpatient acuity/CMI remains lower than budget
 - ✓ Total admissions were 170 admits (20%) above budget, of those 163 were Medicare/Medi-Cal
- Total net patient revenues were \$2.2 million (4%) above budget driven by:
 - ✓ OP infusion cases were at 995, 23% above budget, but lower than the previous month
 - ✓ IP and OP surgical cases were above budget by 25% and 6%, respectively
- Increased patient volume and staffing challenges continue to require higher than expected contract labor and overtime utilization.
- Overall Labor Productivity was favorable by 6% (16 FTEs) due to staffing efficiencies and unfilled budgeted positions.

Non Operating Income was lower than expected due to increased support cost for our subsidiaries and unrealized losses due to mark to market adjustments.

Consolidated Financial Summary Year-to-Date October 2022 – No Normalizing Items

	_										
\$ in Millions	FY 2022 YTD October										
					Variance fav (unfav						
		Actual		Budget		\$VAR	%VAR				
Operating Revenue	\$	237.0	\$	228.4	\$	8.6	3.8%				
Operating Expense	\$	229.3	\$	223.6	\$	(5.7)	-2.5%				
Income from Operations*	\$	7.7	\$	4.8	\$	2.9	60.4%				
Operating Margin %		3.2%		2.1%		1.1%	52.4%				
Non Operating Income**	\$	(1.7)	\$	3.9	\$	(5.6)	-143.6%				
Net Income	\$	6.0	\$	8.7	\$	(2.7)	-31.0%				
Net Income Margin %		2.5%		3.8%		-1.3%	-34.2%				

SVMH Financial Highlights October 2022

Gross Revenues were **Favorable**

- Gross Revenues were 10 % favorable to budget
- **IP Gross Revenues** were 10% favorable to budget
- ED Gross Revenues were 9% favorable to budget
- **OP Gross Revenues** were 10% favorable to budget in the following areas:
 - Infusion Therapy
 - Radiology
 - Surgery
 - Cardiology

- Commercial: 0% on budget
- Medicaid: 20% above budget
- Medicare: 9% above budget

Payor Mix – significantly unfavorable to budget

Total Normalized Net Patient Revenues were **\$51.0 M**, which was Favorable to budget by **\$1.6M** or 4.8%

Financial Summary – October 2022

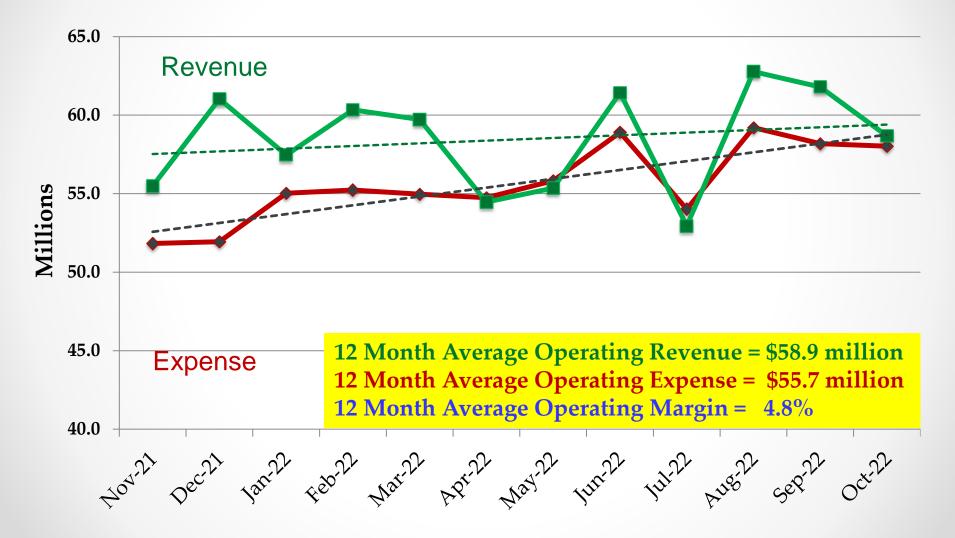


- 1) Higher than expected Inpatient business:
 - Average daily census was at 132, 15% above budget of 115
- 2) Total admissions were 20% (170 admits) above budget
 - ER admissions were 24% above budget (158 admits)
- 3) ER Outpatient visits were above budget by 25% at 5,079, of this Medi-Cal utilization represents 57%
- 4) Inpatient Surgeries were 25% (35 cases) above budget at 176
- 5) Higher than expected Outpatient business:
 - Predominantly due to higher than budgeted volumes in Infusion Therapy, Surgery, Radiology, Cardiology and Cath Lab
- 6) Outpatient Surgeries were 6% (14 cases) above budget at 253
- 7) Covid cases decreased to 13 cases, a decrease of 73% over prior month
- 8) OP Observation cases were below budget by 37% at 101

- 9) Medicare Traditional ALOS CMI adjusted was 9% unfavorable at 2.57 days with a Case Mix Index of 1.7
- 10) Deliveries were 16% (23 deliveries) below budget at 116



SVMHS Operating Revenues & Expenses (Normalized)Rolling 12 Months: November 21 to October 22



SVMHS Key Financial Indicators

	YTD	SVMHS		S&P A+ Rated		YTD	
Statistic	Oct 22	Target	+/-	Hospitals	+/-	Oct-21	+/-
Operating Margin*	3.2%	5.0%		4.0%		5.7%	
Total Margin*	2.5%	6.0%		6.6%		6.3%	
EBITDA Margin**	7.1%	7.4%		13.6%		9.8%	
Days of Cash*	333	305		249		372	
Days of Accounts Payable*	52	45		-		44	
Days of Net Accounts Receivable*	49	45		49		48	
Supply Expense as % NPR	13.0%	14.0%		-		13.2%	
SWB Expense as % NPR	54.3%	53.0%		53.7%		53.4%	
Operating Expense per APD*	6,231	6,739		-		6,377	

^{*}These metrics have been adjusted for normalizing items

Days of Cash and Accounts Payable metrics have been adjusted to exclude accelerated insurance payments (COVID-19 assistance)

^{**}Metric based on Operating Income (consistent with industry standard)

^{***}Metric based on 90 days average net revenue (consistent with industry standard)

QUESTIONS / COMMENTS

SALINAS VALLEY MEMORIAL HOSPITAL SUMMARY INCOME STATEMENT October 31, 2022

		Month of Octo	ber,	Four months ended	October 31,
	_	current year	prior year	current year	prior year
Operating revenue:					
Net patient revenue	\$	50,289,316 \$	44,503,745 \$	202,630,079 \$	188,987,453
Other operating revenue		708,887	592,289	2,832,430	3,955,863
Total operating revenue		50,998,203	45,096,034	205,462,509	192,943,316
Total operating expenses		46,906,308	40,534,652	185,327,828	164,842,685
Total non-operating income	_	(4,952,574)	(5,780,644)	(13,007,925)	(11,955,383)
Operating and non-operating income	\$_	(860,679) \$	(1,219,262) \$	7,126,756_\$	16,145,248

SALINAS VALLEY MEMORIAL HOSPITAL BALANCE SHEETS October 31, 2022

	Current year			Prior year	
ASSETS:					
Current assets Assets whose use is limited or restricted by board Capital assets Other assets Deferred pension outflows	\$	387,921,362 150,622,424 240,456,793 181,326,897 95,401,205	\$	421,142,680 146,643,318 241,249,565 190,452,550 50,119,236	
	\$ <u></u>	1,055,728,681	\$_	1,049,607,349	
LIABILITIES AND EQUITY:					
Current liabilities Long term liabilities Net assets	_	98,571,055 14,058,922 76,126,944 866,971,760		124,965,908 14,556,513 83,585,120 826,499,808	
	\$_	1,055,728,681	\$_	1,049,607,349	

SALINAS VALLEY MEMORIAL HOSPITAL SCHEDULES OF NET PATIENT REVENUE October 31, 2022

		Month of Oct	ober,	Four months ended Oc	ctober 31,	
		current year	prior year	current year	prior year	
Patient days:						
By payer:		0.040	4.045	7.070	0.040	
Medicare		2,012	1,615	7,670	6,310	
Medi-Cal		1,204	966	4,475	3,894	
Commercial insurance		779 112	679 71	3,031 407	2,870 415	
Other patient Total patient days	_	4.107	3.331	15.583	13.489	
rotal patient days	=	4,107	3,331	15,565	13,469	
Cross reverses						
Gross revenue:	\$	400 067 776 · ft	07.047.775. () 007 050 670 ¢	255 724 400	
Medicare Medi-Cal	Ф	100,067,776 \$	87,017,775 \$. , , .	355,721,409	
		69,289,259 51,767,295	54,440,661	260,048,351	226,248,660	
Commercial insurance Other patient		9,370,137	45,862,666 6,183,114	208,520,709 32,999,936	194,946,335 31,208,913	
Other patient	-	9,370,137	6,165,114	32,999,930	31,200,913	
Gross revenue	_	230,494,467	193,504,217	898,927,666	808,125,318	
Deductions from revenue:						
Administrative adjustment		89,863	183,641	700,155	1,161,930	
Charity care		889,140	686,444	3,142,609	4,377,120	
Contractual adjustments:						
Medicare outpatient		28,526,083	26,883,761	120,285,952	112,263,050	
Medicare inpatient		47,649,599	39,687,187	173,350,023	149,902,155	
Medi-Cal traditional outpatient		3,028,934	2,727,819	12,977,361	10,196,287	
Medi-Cal traditional inpatient		4,814,343	7,455,907	17,997,061	24,498,118	
Medi-Cal managed care outpatient		28,317,415	21,560,408	103,814,679	89,469,947	
Medi-Cal managed care inpatient		25,868,830	17,590,484	97,178,833	79,715,420	
Commercial insurance outpatient		17,428,652	15,325,974	70,749,488	66,236,808	
Commercial insurance inpatient		18,022,711	13,374,731	76,735,571	64,277,095	
Uncollectible accounts expense		3,713,662	3,532,531	15,636,031	15,047,265	
Other payors	_	1,855,919	(8,415)	3,729,824	1,992,669	
Deductions from revenue	_	180,205,151	149,000,472	696,297,587	619,137,865	
Net patient revenue	\$_	50,289,316 \$	44,503,745	\$ 202,630,079 \$	188,987,453	
Gross billed charges by patient type:						
Inpatient	\$	124,454,276 \$	101,958,348 \$	473,155,211 \$	421,763,882	
Outpatient		76,791,223	65,203,186	311,875,590	276,469,382	
Emergency room	_	29,248,969	26,342,684	113,896,865	109,892,054	
Total	\$_	230,494,468 \$	193,504,217	898,927,666_\$_	808,125,318	

SALINAS VALLEY MEMORIAL HOSPITAL STATEMENTS OF REVENUE AND EXPENSES October 31, 2022

		Month of Oct	ober,	Four months ended Oc	tober 31,	
	_	current year	prior year	current year	prior year	
Operating revenue:						
Net patient revenue	\$	50,289,316 \$	44,503,745 \$	202,630,079 \$	188,987,453	
Other operating revenue	Ψ	708,887	592,289	2,832,430	3,955,863	
Total operating revenue	-	50,998,203	45,096,034	205,462,509	192,943,316	
Operating expenses:						
Salaries and wages		17,109,510	15,420,230	70,169,492	62,312,002	
Compensated absences		3,240,154	3,410,757	11,199,200	11,036,952	
Employee benefits		7,705,239	6,164,151	29,868,786	28,686,576	
Supplies, food, and linen		6,494,538	6,171,749	26,965,431	24,604,482	
Purchased department functions		4,530,945	3,110,619	16,103,028	12,716,310	
Medical fees		2,033,674	2,028,595	7,453,948	7,835,252	
Other fees		2,543,794	1,434,162	9,710,704	4,940,833	
Depreciation		1,779,457	1,771,042	7,463,055	7,071,814	
All other expense		1,468,997	1,023,347	6,394,184	5,638,464	
Total operating expenses	-	46,906,308	40,534,652	185,327,828	164,842,685	
Income from operations	_	4,091,895	4,561,382	20,134,681	28,100,631	
Non-operating income:						
Donations		(500,000)	166,667	1,801,378	666,667	
Property taxes		333,333	333,333	1,333,333	1,333,333	
Investment income		(772,335)	(1,521,393)	(4,146,975)	(2,282,561)	
Taxes and licenses		0	0	0	0	
Income from subsidiaries		(4,013,572)	(4,759,251)	(11,995,661)	(11,672,822)	
Total non-operating income	-	(4,952,574)	(5,780,644)	(13,007,925)	(11,955,383)	
Operating and non-operating income		(860,679)	(1,219,262)	7,126,756	16,145,248	
Net assets to begin	_	867,832,438	827,719,070	859,845,004	810,354,560	
Net assets to end	\$	866,971,760 \$	826,499,808 \$	866,971,760 \$	826,499,808	
Net income excluding non-recurring items Non-recurring income (expense) from cost	\$	(860,679) \$	(1,219,262) \$	7,126,756 \$	15,663,470	
report settlements and re-openings and other non-recurring items	_	0	0	0	481,778	
Operating and non-operating income	\$_	(860,679) \$	(1,219,262) \$	7,126,756 \$	16,145,248	
	_					

SALINAS VALLEY MEMORIAL HOSPITAL SCHEDULES OF INVESTMENT INCOME October 31, 2022

Detail of income from subsidiaries:		_	Month of Octo	ober,	Four months ended October 31,			
Dietair prevenue			current year	prior year	current year	prior year		
Dietair prevenue								
Discounts and scrap sale 930 12.444 275.429 294.847 390.253 Clinical trial fees 0 0 0 0 0 0 20.878 390.253 Clinical trial fees 13.485 159.737 666.821 642.636 Cliher 299.245 225.417 1.154.367 2.035.528 Total \$708.887 \$ 592.289 \$ 2.832.430 \$ 3.955.863 Total \$708.887 \$ \$592.289 \$ 2.832.430 \$ 3.955.863 Total \$708.887 \$ \$592.289 \$ 2.832.430 \$ 3.955.863 Total \$708.887 \$ \$592.289 \$ 2.832.430 \$ 3.955.863 Total \$708.887 \$ \$708.882 \$ \$708.887								
Salie of products and services		\$						
Clinical trial fees Stimulus Funds O	•							
Silmulus Funds	•							
Detail of investment income: Bank and payor interest \$,		
Detail of investment income: Bank and payor interest \$ 618,842 \$ 93,877 \$ 1,798,805 \$ 382,374								
Detail of investment income: Bank and payor interest \$ 618,842 \$ 93,877 \$ 1,798,805 \$ 382,374		_	,	,		,		
Detail of investment income: Bank and payor interest \$ 618,842 \$ 93,877 \$ 1,798,805 \$ 382,374	Total	\$	708.887 \$	592.289 \$	2.832.430 \$	3.955.863		
Bank and payor interest \$ 618,842 \$ 93,877 \$ 1,798,805 \$ 382,374 Income from investments (1,213,342) (1,615,270) (5,763,228) (2,690,560) Gain or loss on property and equipment (177,835) (1,521,393) \$ (4,146,975) \$ (2,282,561) Total \$ (772,335) \$ (1,521,393) \$ (4,146,975) \$ (2,282,561) Detail of income from subsidiaries: Salinas Valley Medicial Center: Pulmonary Medicine Center (80,546) (81,091) (292,324) (235,038) Pallative Care Clinic (64,569) (95,543) (247,764) (357,155) Surgery Clinic (175,155) (202,437) (566,336) (526,308) Infectious Disease Clinic (142,675) (151,614) (119,959) (112,789) Endocrinology Clinic (142,675) (151,614) (612,348) (528,602) Early Discharge Clinic (562,968) (539,812) (1,667,913) (1,752,741) OB/GYN Clinic (160,098) (420,704) (1,045,650) (1,406,236) PrimeCare Medical Group (485,566) (710,741) (1,635,577) (2,000,018) Oncology Clinic (436,387) (626,649) (1,190,934) (1,376,648) Cardiac Surgery (47,016) (143,059) (834,416) (633,494) Sleep Center 15,357 (26,920) (44,032) (236,168) (195,756) Precision Ortho-MR 0 0 0 0 0 0 0 Precision Ortho-MR 0 0 0 0 0 0 0 0 0 0 0 0 0 0 0 0 0 0 0		•		<u> </u>	· · · · · · · · ·	<u> </u>		
Bank and payor interest \$ 618,842 \$ 93,877 \$ 1,798,805 \$ 382,374 Income from investments (1,213,342) (1,615,270) (5,763,228) (2,690,560) Gain or loss on property and equipment (177,835) (1,521,393) \$ (4,146,975) \$ (2,282,561) Total \$ (772,335) \$ (1,521,393) \$ (4,146,975) \$ (2,282,561) Detail of income from subsidiaries: Salinas Valley Medicial Center: Pulmonary Medicine Center (80,546) (81,091) (292,324) (235,038) Pallative Care Clinic (64,569) (95,543) (247,764) (357,155) Surgery Clinic (175,155) (202,437) (566,336) (526,308) Infectious Disease Clinic (142,675) (151,614) (119,959) (112,789) Endocrinology Clinic (142,675) (151,614) (612,348) (528,602) Early Discharge Clinic (562,968) (539,812) (1,667,913) (1,752,741) OB/GYN Clinic (160,098) (420,704) (1,045,650) (1,406,236) PrimeCare Medical Group (485,566) (710,741) (1,635,577) (2,000,018) Oncology Clinic (436,387) (626,649) (1,190,934) (1,376,648) Cardiac Surgery (47,016) (143,059) (834,416) (633,494) Sleep Center 15,357 (26,920) (44,032) (236,168) (195,756) Precision Ortho-MR 0 0 0 0 0 0 0 Precision Ortho-MR 0 0 0 0 0 0 0 0 0 0 0 0 0 0 0 0 0 0 0	Detail of investment income:							
Detail of income from subsidiaries:		\$	618,842 \$	93,877 \$	1,798,805 \$	382,374		
Detail of income from subsidiaries: Salinas Valley Medical Center: Pulmonary Medicine Center \$ (300,762) \$ (217,327) \$ (796,932) \$ (851,429) Neurological Clinic (60,546) (81,091) (292,324) (235,038) Palliative Care Clinic (64,509) (95,543) (247,764) (357,155) Surgery Clinic (175,155) (202,437) (556,396) (526,308) Infectious Disease Clinic (33,367) (35,514) (119,959) (112,789) Endocrinology Clinic (142,675) (151,614) (612,348) (528,602) Endocrinology Clinic (166,988) (539,812) (1,667,913) (1,752,741) Cardiology Clinic (160,098) (420,704) (1,045,560) (1,462,36) PrimeCare Medical Group (485,566) (710,741) (1,635,577) (2,000,018) Oncology Clinic (436,387) (626,649) (1,190,934) (1,376,648) Cardiac Surgery (47,016) (143,059) (334,416) (633,494) Sleep Center 15,357 (26,920) (44,032) (194,778) Precision Ortho MDs (594,911) (289,014) (1,430,465) (1,147,034) Precision Ortho-MRl 0 0 0 0 0 Precision Ortho-MRl 0 0 0 0 0 0 Precision Ortho-MRl 0 0 0 0 0 0 0 Precision Ortho-MRl 0 0 0 0 0 0 0 0 0 0 0 0 0 0 0 0 0 0		·				(2,690,560)		
Detail of income from subsidiaries: Salinas Valley Medical Center: Pulmonary Medicine Center \$ (300,762) \$ (217,327) \$ (796,932) \$ (851,429) Neurological Clinic (60,546) (81,091) (292,324) (225,038) Palliative Care Clinic (64,509) (95,543) (247,764) (357,155) Surgery Clinic (175,155) (202,437) (556,396) (526,308) Infectious Disease Clinic (175,155) (202,437) (556,396) (526,308) Infectious Disease Clinic (142,675) (151,614) (612,348) (526,020) Endocrinology Clinic (142,675) (151,614) (612,348) (526,020) Early Discharge Clinic (160,098) (539,812) (1,667,913) (1,752,741) OB/GYN Clinic (160,098) (420,704) (1,045,650) (1,406,236) PrimeCare Medical Group (485,566) (710,741) (1,635,577) (2,000,018) Oncology Clinic (436,387) (626,649) (1,190,934) (1,376,648) Cardiac Surgery (47,016) (143,059) (834,416) (633,494) Sleep Center 15,357 (26,920) (44,032) (104,478) Sleep Center 15,357 (26,920) (44,032) (104,478) Precision Ortho-MDS (594,911) (289,014) (1,430,465) (1,147,034) Precision Ortho-MRI 0 0 0 0 0 O Precision Ortho-MRI 0 0 0 0 0 0 O Precision Ortho-PT (55,345) (55,393) (175,414) (218,280) Yaccine Clinic 571 (35,711) (683) (35,711) G83) (35,711) Dermatology (33,015) 7,537 (76,055) (64,824) Hospitalists 0 0 0 0 0 0 O 0 0 O 0	Gain or loss on property and equipment		(177,836)	0	(182,551)	25,625		
Salinas Valley Medicine Center \$ (300,762) \$ \$ (217,327) \$ \$ (796,932) \$ (851,429) Neurological Clinic (60,546) (81,091) (292,324) (235,038) Palliative Care Clinic (64,509) (95,543) (247,764) (357,155) Surgery Clinic (175,155) (202,437) (566,398) (526,308) Infectious Disease Clinic (33,367) (35,514) (119,959) (112,788) Endocrinology Clinic (142,675) (151,614) (612,348) (528,602) Early Discharge Clinic 0 0 0 0 Cardiology Clinic (180,098) (420,704) (1,667,913) (1,752,741) OB/GYN Clinic (180,098) (420,704) (1,635,577) (2,000,018) Oncology Clinic (485,367) (626,649) (1,190,934) (1,376,648) Cardiac Surgery (47,016) (143,059) (834,416) (633,494) Sleep Center 15,357 (26,920) (44,032) (104,478) Relumatology (50,470) (44,239) <	Total	\$	(772,335) \$	(1,521,393)	(4,146,975) \$	(2,282,561)		
Salinas Valley Medicine Center \$ (300,762) \$ \$ (217,327) \$ \$ (796,932) \$ (851,429) Neurological Clinic (60,546) (81,091) (292,324) (235,038) Palliative Care Clinic (64,509) (95,543) (247,764) (357,155) Surgery Clinic (175,155) (202,437) (566,398) (526,308) Infectious Disease Clinic (33,367) (35,514) (119,959) (112,788) Endocrinology Clinic (142,675) (151,614) (612,348) (528,602) Early Discharge Clinic 0 0 0 0 Cardiology Clinic (180,098) (420,704) (1,667,913) (1,752,741) OB/GYN Clinic (180,098) (420,704) (1,635,577) (2,000,018) Oncology Clinic (485,367) (626,649) (1,190,934) (1,376,648) Cardiac Surgery (47,016) (143,059) (834,416) (633,494) Sleep Center 15,357 (26,920) (44,032) (104,478) Relumatology (50,470) (44,239) <		•						
Pulmonary Medicine Center \$ (300,762) \$ \$ (217,327) \$ (796,932) \$ (81,429) Neurological Clinic (60,546) (81,091) (292,324) (235,038) Palliative Care Clinic (64,509) (95,543) (247,764) (357,155) Surgery Clinic (175,155) (202,437) (556,396) (526,308) Infectious Disease Clinic (33,367) (35,514) (119,959) (112,789) Endocrinology Clinic (142,675) (151,614) (612,348) (528,602) Cardicology Clinic (160,098) (539,812) (1,667,913) (1,752,741) OB/GYN Clinic (160,098) (420,704) (1,045,650) (1,406,236) PrimeCare Medical Group (485,556) (710,741) (1,635,577) (2,000,018) Oncology Clinic (485,566) (710,741) (1,635,577) (2,000,018) Oradiac Surgery (47,016) (143,059) (434,032) (144,032) Oradiac Surgery (47,016) (143,059) (483,4416) (633,494) Sleep Center 15,357	Detail of income from subsidiaries:							
Neurological Clinic (60,546) (81,091) (292,324) (235,038) Palliative Care Clinic (64,509) (95,543) (247,764) (357,155) Surgery Clinic (175,155) (202,437) (556,396) (526,308) Infectious Disease Clinic (33,367) (35,514) (119,959) (112,789) Endocrinology Clinic (142,675) (151,614) (612,348) (528,602) Early Discharge Clinic 0 0 0 0 0 Cardiology Clinic (160,998) (420,704) (1,045,650) (1,406,236) OB/GYN Clinic (485,566) (710,741) (1,635,577) (2,000,018) Oncology Clinic (436,337) (626,649) (1,190,934) (1,376,648) Cardiac Surgery (47,016) (143,059) (834,416) (633,494) Cardiac Surgery (47,016) (143,059) (346,188) (195,756) Precision Ortho MDs (594,911) (289,014) (1,40,032) (104,478) Rheumatology (50,470) (44,239)								
Palliative Care Clinic (64,509) (95,543) (247,764) (357,155) Surgery Clinic (175,155) (202,437) (556,396) (526,308) Infectious Disease Clinic (33,367) (35,514) (119,959) (112,789) Endocrinology Clinic (142,675) (151,614) (612,348) (528,602) Early Discharge Clinic 0 0 0 0 Cardiology Clinic (160,988) (539,812) (1,667,913) (1,752,741) OB/GYN Clinic (160,988) (420,704) (1,046,650) (1,406,236) PrimeCare Medical Group (485,566) (710,741) (1,657,913) (1,752,741) Oncology Clinic (436,387) (626,649) (1,190,934) (1,376,648) Cardiac Surgery (47,016) (143,059) (834,416) (633,494) Sleep Center 15,357 (26,920) (44,032) (104,478) Rheumatology (50,470) (44,239) (236,168) (195,756) Precision Ortho MDs (594,911) (289,014) (1,430,465		\$, ,	, ,	(851,429)		
Surgery Clinic (175,155) (202,437) (556,396) (526,308) Infectious Disease Clinic (33,367) (35,514) (119,959) (112,789) Endocrinology Clinic (142,675) (151,614) (612,348) (528,602) Early Discharge Clinic 0 0 0 0 OB/GYN Clinic (160,098) (420,704) (1,045,650) (1406,236) PrimeCare Medical Group (485,566) (710,741) (1,635,577) (2,000,018) Oncology Clinic (436,387) (626,649) (1,190,934) (1,376,648) Cardiac Surgery (47,016) (143,059) (834,416) (633,494) Sleep Center 15,357 (26,920) (44,032) (104,478) Rheumatology (50,470) (44,239) (236,168) (195,756) Precision Ortho-MRI 0 0 0 0 0 Precision Ortho-PT (55,345) (55,393) (175,414) (218,280) Vaccine Clinic 571 (35,711) (683) (35,711) <	S .		, , ,	, ,	, ,	, ,		
Infectious Disease Clinic			, ,	, ,	, ,	, ,		
Endocrinology Clinic (142,675) (151,614) (612,348) (528,602) Early Discharge Clinic 0 0 0 0 0 0 0 Cardiology Clinic (562,968) (539,812) (1,667,913) (1,752,741) OB/GYN Clinic (160,098) (420,704) (1,045,650) (1,406,236) PrimeCare Medical Group (485,566) (710,741) (1,635,577) (2,000,018) Oncology Clinic (436,387) (626,649) (1,190,934) (1,376,648) Cardiac Surgery (47,016) (143,059) (834,416) (633,494) Sleep Center (15,357) (26,920) (44,032) (104,478) Precision Ortho MDs (594,911) (289,014) (1,430,465) (1,147,034) Precision Ortho-MRI 0 0 0 0 0 Precision Ortho-PT (55,345) (55,343) (175,414) (218,280) Vaccine Clinic 571 (35,711) (683) (35,711) Dermatology (33,015) 7,537 (76,055) (64,824) Hospitalists 0 0 0 0 0 0 Behavioral Health (45,151) (66,151) (117,487) (285,278) Pediatric Diabetes (42,106) (34,778) (182,254) (175,038) Neurosurgery (57,727) (47,697) (128,692) (100,245) Multi-Specialty-RR 26,284 890 47,221 18,600 Radiology (303,218) 0 (477,344) 0 (701,374) Salinas Family Practice (163,626) (120,540) (401,037) (389,452) Urology (303,218) 0 (477,344) 0 (501,478) Salinas Family Practice (163,626) (120,540) (401,037) (389,452) Urology (303,218) 0 (477,344) 0 (501,478) Salinas Family Practice (163,626) (120,540) (401,037) (389,452) Urology (303,218) 0 (477,344) 0 (501,478) Salinas Family Practice (163,626) (120,540) (401,037) (389,452) Urology (303,218) 0 (477,344) 0 (501,478) Salinas Family Practice (163,626) (120,540) (401,037) (389,452) Urology (303,218) 0 (477,344) 0 (501,478) Salinas Family Practice (163,626) (120,540) (401,037) (389,452) Urology (303,218) 0 (477,344) 0 (501,478) Salinas Family Practice (163,626) (120,540) (401,037) (389,452) Urology (303,218) 0 (477,344) 0 (501,478) Salinas Family Practice (163,626) (120,540) (401,037) (389,452) Urology (303,218) 0 (477,344) 0 (501,478) Salinas Family Practice (30,502) (303,218) 0 (477,344) 0 (300,218) (300,218) (300,218) (300,218) (300,218) (300,218) (300,218) (300,218) (300,218) (300,218) (300,218) (300,218) (300,218) (300,218) (300,218) (300,218) (300,218) (300	<i>。</i>		, ,	, ,	, ,	, ,		
Early Discharge Clinic 0 0 0 0 Cardiology Clinic (562,968) (539,812) (1,667,913) (1,752,741) OB/GYN Clinic (160,098) (420,704) (1,045,650) (1,406,236) PrimeCare Medical Group (485,566) (710,741) (1,635,577) (2,000,018) Oncology Clinic (436,387) (626,649) (1,190,934) (1,376,648) Cardiac Surgery (47,016) (143,059) (834,416) (633,494) Sleep Center 15,357 (26,920) (44,032) (104,478) Rheumatology (50,470) (44,239) (236,168) (195,756) Precision Ortho-MDs (594,911) (289,014) (1,430,465) (1,147,034) Precision Ortho-PT (55,345) (55,393) (175,414) (218,280) Vaccine Clinic 571 (35,711) (683) (35,711) Dermatology (33,015) 7,537 (76,055) (64,824) Hospitalists 0 0 0 0 0 0			, , ,	, ,	, ,	, ,		
Cardiology Clinic (562,968) (539,812) (1,667,913) (1,752,741) OB/GYN Clinic (160,098) (420,704) (1,045,650) (1,406,236) PrimeCare Medical Group (485,566) (710,741) (1,835,577) (2,000,018) Oncology Clinic (436,387) (626,649) (1,190,934) (1,376,648) Cardiac Surgery (47,016) (143,059) (834,416) (633,494) Sleep Center 15,357 (26,920) (44,032) (104,478) Rheumatology (50,470) (44,239) (236,168) (195,756) Precision Ortho MDs (594,911) (289,014) (1,430,465) (1,147,034) Precision Ortho-PT (55,345) (55,393) (175,414) (218,280) Vaccine Clinic 571 (35,711) (683) (35,711) Dermatology (33,015) 7,537 (76,055) (64,824) Hospitalists 0 0 0 0 0 Behavioral Health (45,151) (66,151) (117,487) (285,278)<	0,		, ,	, ,	, ,			
OB/GYN Clinic (160,098) (420,704) (1,045,650) (1,406,236) PrimeCare Medical Group (485,566) (710,741) (1,635,577) (2,000,018) Oncology Clinic (436,387) (626,649) (1,190,934) (1,376,648) Cardiac Surgery (47,016) (143,059) (834,416) (633,494) Sleep Center 15,357 (26,920) (44,032) (104,478) Rheumatology (50,470) (44,239) (236,168) (195,756) Precision Ortho MDs (594,911) (289,014) (1,430,465) (1,147,034) Precision Ortho-PT (55,345) (55,393) (175,414) (218,280) Vaccine Clinic 571 (35,711) (683) (35,711) Dermatology (33,015) 7,537 (76,055) (64,824) Hospitalists 0 0 0 0 0 Behavioral Health (45,151) (66,151) (117,487) (285,278) Pediatric Diabetes (42,106) (34,778) (182,254) (175,034)	· ·			-		-		
PrimeCare Medical Group (485,566) (710,741) (1,635,577) (2,000,018) Oncology Clinic (436,387) (626,649) (1,190,934) (1,376,648) Cardiac Surgery (47,016) (143,059) (834,416) (633,494) Sleep Center 15,357 (26,920) (44,032) (104,478) Rheumatology (50,470) (44,239) (236,168) (195,756) Precision Ortho MDs (594,911) (289,014) (1,430,465) (1,147,034) Precision Ortho-MRI 0 0 0 0 0 0 Vaccine Clinic 571 (35,711) (683) (35,711) O 0	0,		, ,	, ,	, , , ,	, , , ,		
Cardiac Surgery (47,016) (143,059) (834,416) (633,494) Sleep Center 15,357 (26,920) (44,032) (104,478) Rheumatology (50,470) (44,239) (236,168) (195,756) Precision Ortho MDs (594,911) (289,014) (1,430,465) (1,147,034) Precision Ortho-MRI 0 0 0 0 0 Precision Ortho-PT (55,345) (55,393) (175,414) (218,280) Vaccine Clinic 571 (35,711) (683) (35,711) Dermatology (33,015) 7,537 (76,055) (64,824) Hospitalists 0 0 0 0 0 0 Behavioral Health (45,151) (66,151) (117,487) (285,278) Pediatric Diabetes (42,106) (34,778) (182,254) (175,038) Neurosurgery (57,727) (47,697) (128,692) (100,245) Multi-Specialty-RR 26,284 890 47,221 18,600 Radiology <td>PrimeCare Medical Group</td> <td></td> <td></td> <td>, ,</td> <td>, ,</td> <td>(2,000,018)</td>	PrimeCare Medical Group			, ,	, ,	(2,000,018)		
Sleep Center 15,357 (26,920) (44,032) (104,478) Rheumatology (50,470) (44,239) (236,168) (195,756) Precision Ortho MDs (594,911) (289,014) (1,430,465) (1,147,034) Precision Ortho-MRI 0 0 0 0 0 Precision Ortho-PT (55,345) (55,393) (175,414) (218,280) Vaccine Clinic 571 (35,711) (683) (35,711) Dermatology (33,015) 7,537 (76,055) (64,824) Hospitalists 0 0 0 0 0 Behavioral Health (45,151) (66,151) (117,487) (285,278) Pediatric Diabetes (42,106) (34,778) (182,254) (175,038) Neurosurgery (57,727) (47,697) (128,692) (100,245) Multi-Specialty-RR 26,284 890 47,221 18,600 Radiology (221,988) (206,848) (635,736) (1,111,674) Salinas Family P	Oncology Clinic		(436,387)	(626,649)	(1,190,934)	(1,376,648)		
Rheumatology (50,470) (44,239) (236,168) (195,756) Precision Ortho MDs (594,911) (289,014) (1,430,465) (1,147,034) Precision Ortho-MRI 0 0 0 0 Precision Ortho-PT (55,345) (55,393) (175,414) (218,280) Vaccine Clinic 571 (35,711) (683) (35,711) Dermatology (33,015) 7,537 (76,055) (64,824) Hospitalists 0 0 0 0 0 Behavioral Health (45,151) (66,151) (117,487) (285,278) (285,278) Pediatric Diabetes (42,106) (34,778) (182,254) (175,038) Neurosurgery (57,727) (47,697) (128,692) (100,245) Multi-Specialty-RR 26,284 890 47,221 18,600 Radiology (221,988) (206,848) (635,736) (1,111,674) Salinas Family Practice (163,626) (120,540) (401,037) (389,452)	Cardiac Surgery		(47,016)	(143,059)	(834,416)	(633,494)		
Precision Ortho MDs (594,911) (289,014) (1,430,465) (1,147,034) Precision Ortho-MRI 0 0 0 0 Precision Ortho-PT (55,345) (55,393) (175,414) (218,280) Vaccine Clinic 571 (35,711) (683) (35,711) Dermatology (33,015) 7,537 (76,055) (64,824) Hospitalists 0 0 0 0 Behavioral Health (45,151) (66,151) (117,487) (285,278) Pediatric Diabetes (42,106) (34,778) (182,254) (175,038) Neurosurgery (57,727) (47,697) (128,692) (100,245) Multi-Specialty-RR 26,284 890 47,221 18,600 Radiology (221,988) (206,848) (635,736) (1,111,674) Salinas Family Practice (163,626) (120,540) (401,037) (389,452) Urology (303,218) 0 (477,344) 0 Total SVMC (3,994,394)	•			, ,	, ,	(104,478)		
Precision Ortho-MRI 0 0 0 0 Precision Ortho-PT (55,345) (55,393) (175,414) (218,280) Vaccine Clinic 571 (35,711) (683) (35,711) Dermatology (33,015) 7,537 (76,055) (64,824) Hospitalists 0 0 0 0 0 Behavioral Health (45,151) (66,151) (117,487) (285,278) Pediatric Diabetes (42,106) (34,778) (182,254) (175,038) Neurosurgery (57,727) (47,697) (128,692) (100,245) Multi-Specialty-RR 26,284 890 47,221 18,600 Radiology (221,988) (206,848) (635,736) (1,111,674) Salinas Family Practice (163,626) (120,540) (401,037) (389,452) Urology (303,218) 0 (477,344) 0 Total SVMC (3,994,394) (4,143,355) (12,858,359) (13,589,628) Doctors on Duty 23,786 </td <td></td> <td></td> <td></td> <td>. ,</td> <td>, ,</td> <td>(195,756)</td>				. ,	, ,	(195,756)		
Precision Ortho-PT (55,345) (55,393) (175,414) (218,280) Vaccine Clinic 571 (35,711) (683) (35,711) Dermatology (33,015) 7,537 (76,055) (64,824) Hospitalists 0 0 0 0 0 Behavioral Health (45,151) (66,151) (117,487) (285,278) Pediatric Diabetes (42,106) (34,778) (182,254) (175,038) Neurosurgery (57,727) (47,697) (128,692) (100,245) Multi-Specialty-RR 26,284 890 47,221 18,600 Radiology (221,988) (206,848) (635,736) (1,111,674) Salinas Family Practice (163,626) (120,540) (401,037) (389,452) Urology (303,218) 0 (477,344) 0 Total SVMC (3,994,394) (4,143,355) (12,858,359) (13,589,628) Doctors on Duty 23,786 (827,800) 313,105 477,674 Vantage Surgery Cent				, ,	, ,			
Vaccine Clinic 571 (35,711) (683) (35,711) Dermatology (33,015) 7,537 (76,055) (64,824) Hospitalists 0 0 0 0 0 Behavioral Health (45,151) (66,151) (117,487) (285,278) Pediatric Diabetes (42,106) (34,778) (182,254) (175,038) Neurosurgery (57,727) (47,697) (128,692) (100,245) Multi-Specialty-RR 26,284 890 47,221 18,600 Radiology (221,988) (206,848) (635,736) (1,111,674) Salinas Family Practice (163,626) (120,540) (401,037) (389,452) Urology (303,218) 0 (477,344) 0 Total SVMC (3,994,394) (4,143,355) (12,858,359) (13,589,628) Doctors on Duty 23,786 (827,800) 313,105 477,674 Vantage Surgery Center 0 0 0 0 Vantage Surgery Center 0				-	•			
Dermatology (33,015) 7,537 (76,055) (64,824) Hospitalists 0 0 0 0 0 Behavioral Health (45,151) (66,151) (117,487) (285,278) Pediatric Diabetes (42,106) (34,778) (182,254) (175,038) Neurosurgery (57,727) (47,697) (128,692) (100,245) Multi-Specialty-RR 26,284 890 47,221 18,600 Radiology (221,988) (206,848) (635,736) (1,111,674) Salinas Family Practice (163,626) (120,540) (401,037) (389,452) Urology (303,218) 0 (477,344) 0 Total SVMC (3,994,394) (4,143,355) (12,858,359) (13,589,628) Doctors on Duty 23,786 (827,800) 313,105 477,674 Vantage Surgery Center 0 25,421 0 95,303 LPCH NICU JV 0 0 0 0 0 Central Coast Health Connect			, ,	, ,	(, ,	, ,		
Hospitalists 0 0 0 0 Behavioral Health (45,151) (66,151) (117,487) (285,278) Pediatric Diabetes (42,106) (34,778) (182,254) (175,038) Neurosurgery (57,727) (47,697) (128,692) (100,245) Multi-Specialty-RR 26,284 890 47,221 18,600 Radiology (221,988) (206,848) (635,736) (1,111,674) Salinas Family Practice (163,626) (120,540) (401,037) (389,452) Urology (303,218) 0 (477,344) 0 Total SVMC (3,994,394) (4,143,355) (12,858,359) (13,589,628) Doctors on Duty 23,786 (827,800) 313,105 477,674 Vantage Surgery Center 0 25,421 0 95,303 LPCH NICU JV 0 0 0 0 0 Central Coast Health Connect 0 0 0 0 0 Monterey Peninsula Surgery Center				, ,	` ,	, ,		
Behavioral Health (45,151) (66,151) (117,487) (285,278) Pediatric Diabetes (42,106) (34,778) (182,254) (175,038) Neurosurgery (57,727) (47,697) (128,692) (100,245) Multi-Specialty-RR 26,284 890 47,221 18,600 Radiology (221,988) (206,848) (635,736) (1,111,674) Salinas Family Practice (163,626) (120,540) (401,037) (389,452) Urology (303,218) 0 (477,344) 0 Total SVMC (3,994,394) (4,143,355) (12,858,359) (13,589,628) Doctors on Duty 23,786 (827,800) 313,105 477,674 Vantage Surgery Center 0 25,421 0 95,303 LPCH NICU JV 0 0 0 0 0 Central Coast Health Connect 0 0 0 0 0 0 Monterey Peninsula Surgery Center 63,502 173,661 464,955 1,035,370 3	0,		, , ,		, , ,	, ,		
Neurosurgery (57,727) (47,697) (128,692) (100,245) Multi-Specialty-RR 26,284 890 47,221 18,600 Radiology (221,988) (206,848) (635,736) (1,111,674) Salinas Family Practice (163,626) (120,540) (401,037) (389,452) Urology (303,218) 0 (477,344) 0 Total SVMC (3,994,394) (4,143,355) (12,858,359) (13,589,628) Doctors on Duty 23,786 (827,800) 313,105 477,674 Vantage Surgery Center 0 25,421 0 95,303 LPCH NICU JV 0 0 0 0 0 Central Coast Health Connect 0 0 0 0 0 Monterey Peninsula Surgery Center 63,502 173,661 464,955 1,035,370 Apex 0 (56,860) 0 59,998 21st Century Oncology (55,946) 547 (27,945) 121,015 Monterey Bay Endoscopy Center	•		(45,151)	(66,151)	(117,487)	(285,278)		
Multi-Specialty-RR 26,284 890 47,221 18,600 Radiology (221,988) (206,848) (635,736) (1,111,674) Salinas Family Practice (163,626) (120,540) (401,037) (389,452) Urology (303,218) 0 (477,344) 0 Total SVMC (3,994,394) (4,143,355) (12,858,359) (13,589,628) Doctors on Duty 23,786 (827,800) 313,105 477,674 Vantage Surgery Center 0 25,421 0 95,303 LPCH NICU JV 0 0 0 0 Central Coast Health Connect 0 0 0 0 Monterey Peninsula Surgery Center 63,502 173,661 464,955 1,035,370 Aspire/CHI/Coastal (93,502) 27,697 (57,525) (32,268) Apex 0 (56,860) 0 59,998 21st Century Oncology (55,946) 547 (27,945) 121,015 Monterey Bay Endoscopy Center 42,981 41	Pediatric Diabetes		(42,106)	(34,778)	(182,254)	(175,038)		
Radiology (221,988) (206,848) (635,736) (1,111,674) Salinas Family Practice (163,626) (120,540) (401,037) (389,452) Urology (303,218) 0 (477,344) 0 Total SVMC (3,994,394) (4,143,355) (12,858,359) (13,589,628) Doctors on Duty 23,786 (827,800) 313,105 477,674 Vantage Surgery Center 0 25,421 0 95,303 LPCH NICU JV 0 0 0 0 0 Central Coast Health Connect 0 0 0 0 0 Monterey Peninsula Surgery Center 63,502 173,661 464,955 1,035,370 Aspire/CHI/Coastal (93,502) 27,697 (57,525) (32,268) Apex 0 (56,860) 0 59,998 21st Century Oncology (55,946) 547 (27,945) 121,015 Monterey Bay Endoscopy Center 42,981 41,438 170,108 159,715	Neurosurgery		(57,727)	(47,697)	(128,692)	(100,245)		
Salinas Family Practice (163,626) (120,540) (401,037) (389,452) Urology (303,218) 0 (477,344) 0 Total SVMC (3,994,394) (4,143,355) (12,858,359) (13,589,628) Doctors on Duty 23,786 (827,800) 313,105 477,674 Vantage Surgery Center 0 25,421 0 95,303 LPCH NICU JV 0 0 0 0 0 Central Coast Health Connect 0 0 0 0 0 Monterey Peninsula Surgery Center 63,502 173,661 464,955 1,035,370 Aspire/CHI/Coastal (93,502) 27,697 (57,525) (32,268) Apex 0 (56,860) 0 59,998 21st Century Oncology (55,946) 547 (27,945) 121,015 Monterey Bay Endoscopy Center 42,981 41,438 170,108 159,715								
Urology (303,218) 0 (477,344) 0 Total SVMC (3,994,394) (4,143,355) (12,858,359) (13,589,628) Doctors on Duty 23,786 (827,800) 313,105 477,674 Vantage Surgery Center 0 25,421 0 95,303 LPCH NICU JV 0 0 0 0 Central Coast Health Connect 0 0 0 0 Monterey Peninsula Surgery Center 63,502 173,661 464,955 1,035,370 Aspire/CHI/Coastal (93,502) 27,697 (57,525) (32,268) Apex 0 (56,860) 0 59,998 21st Century Oncology (55,946) 547 (27,945) 121,015 Monterey Bay Endoscopy Center 42,981 41,438 170,108 159,715	0,		, ,	, ,		(1,111,674)		
Total SVMC (3,994,394) (4,143,355) (12,858,359) (13,589,628) Doctors on Duty 23,786 (827,800) 313,105 477,674 Vantage Surgery Center 0 25,421 0 95,303 LPCH NICU JV 0 0 0 0 Central Coast Health Connect 0 0 0 0 Monterey Peninsula Surgery Center 63,502 173,661 464,955 1,035,370 Aspire/CHI/Coastal (93,502) 27,697 (57,525) (32,268) Apex 0 (56,860) 0 59,998 21st Century Oncology (55,946) 547 (27,945) 121,015 Monterey Bay Endoscopy Center 42,981 41,438 170,108 159,715	,			, ,				
Doctors on Duty 23,786 (827,800) 313,105 477,674 Vantage Surgery Center 0 25,421 0 95,303 LPCH NICU JV 0 0 0 0 0 Central Coast Health Connect 0 0 0 0 0 0 Monterey Peninsula Surgery Center 63,502 173,661 464,955 1,035,370 Aspire/CHI/Coastal (93,502) 27,697 (57,525) (32,268) Apex 0 (56,860) 0 59,998 21st Century Oncology (55,946) 547 (27,945) 121,015 Monterey Bay Endoscopy Center 42,981 41,438 170,108 159,715			, ,		, ,			
Vantage Surgery Center 0 25,421 0 95,303 LPCH NICU JV 0 0 0 0 Central Coast Health Connect 0 0 0 0 Monterey Peninsula Surgery Center 63,502 173,661 464,955 1,035,370 Aspire/CHI/Coastal (93,502) 27,697 (57,525) (32,268) Apex 0 (56,860) 0 59,998 21st Century Oncology (55,946) 547 (27,945) 121,015 Monterey Bay Endoscopy Center 42,981 41,438 170,108 159,715			,	,	,	,		
LPCH NICU JV 0 0 0 0 0 Central Coast Health Connect 0 0 0 0 0 Monterey Peninsula Surgery Center 63,502 173,661 464,955 1,035,370 Aspire/CHI/Coastal (93,502) 27,697 (57,525) (32,268) Apex 0 (56,860) 0 59,998 21st Century Oncology (55,946) 547 (27,945) 121,015 Monterey Bay Endoscopy Center 42,981 41,438 170,108 159,715					,			
Central Coast Health Connect 0 0 0 0 Monterey Peninsula Surgery Center 63,502 173,661 464,955 1,035,370 Aspire/CHI/Coastal (93,502) 27,697 (57,525) (32,268) Apex 0 (56,860) 0 59,998 21st Century Oncology (55,946) 547 (27,945) 121,015 Monterey Bay Endoscopy Center 42,981 41,438 170,108 159,715								
Monterey Peninsula Surgery Center 63,502 173,661 464,955 1,035,370 Aspire/CHI/Coastal (93,502) 27,697 (57,525) (32,268) Apex 0 (56,860) 0 59,998 21st Century Oncology (55,946) 547 (27,945) 121,015 Monterey Bay Endoscopy Center 42,981 41,438 170,108 159,715								
Aspire/CHI/Coastal (93,502) 27,697 (57,525) (32,268) Apex 0 (56,860) 0 59,998 21st Century Oncology (55,946) 547 (27,945) 121,015 Monterey Bay Endoscopy Center 42,981 41,438 170,108 159,715								
Apex 0 (56,860) 0 59,998 21st Century Oncology (55,946) 547 (27,945) 121,015 Monterey Bay Endoscopy Center 42,981 41,438 170,108 159,715	· · · · · · · · · · · · · · · · · · ·							
21st Century Oncology (55,946) 547 (27,945) 121,015 Monterey Bay Endoscopy Center 42,981 41,438 170,108 159,715	•					, ,		
Monterey Bay Endoscopy Center <u>42,981</u> <u>41,438</u> <u>170,108</u> <u>159,715</u>				, ,				
Total \$ (4,013,572) \$ (4,759,251) \$ (11,995,661) \$ (11,672,822)	·	-	, ,		, ,			
	Total	\$	(4,013,572) \$	(4,759,251)	(11,995,661) \$	(11,672,822)		

SALINAS VALLEY MEMORIAL HOSPITAL BALANCE SHEETS October 31, 2022

		Current year	Prior year
ASSETS		_	
Current assets:			
Cash and cash equivalents	\$	271,343,734 \$	323,676,564
Patient accounts receivable, net of estimated			
uncollectibles of \$31,349,800		88,830,207	77,386,170
Supplies inventory at cost		7,596,948	8,030,814
Other current assets	_	20,150,473	12,049,132
Total current assets	_	387,921,362	421,142,680
Assets whose use is limited or restricted by board	_	150,622,424	146,643,318
Capital assets:			
Land and construction in process		43,531,752	36,210,359
Other capital assets, net of depreciation		196,925,041	205,039,206
Total capital assets	_	240,456,793	241,249,565
Other assets:			
Investment in Securities		141,829,047	147,029,222
Investment in SVMC		14,248,586	15,133,220
Investment in Aspire/CHI/Coastal		1,586,175	3,612,579
Investment in other affiliates		23,591,870	21,598,283
Net pension asset		71,219	3,079,246
p	_	<u> </u>	-,,
Total other assets	_	181,326,897	190,452,550
Deferred pension outflows	_	95,401,205	50,119,236
	\$_	1,055,728,681 \$	1,049,607,349
LIABILITIES AND NET ASSETS			
Current liabilities:			
Accounts payable and accrued expenses	\$	63,233,836 \$	52,540,077
Due to third party payers	Ψ	17,755,329	54,910,575
Current portion of self-insurance liability		17,581,890	17,515,256
Total current liabilities	_	98,571,055	124,965,908
Long term portion of workers comp liability	_	14,058,922	14,556,513
Total liabilities	_	112,629,977	139,522,421
Pension liability	_	76,126,944	83,585,120
Net assets:			
Invested in capital assets, net of related debt		240,456,793	241,249,565
Unrestricted		626,514,967	585,250,243
	_		,,,,,,,,,,,,,,,,,,,,,,,,,,,,,,,,,,,,,,,
Total net assets	_	866,971,760	826,499,808
	\$_	1,055,728,681 \$	1,049,607,349

SALINAS VALLEY MEMORIAL HOSPITAL STATEMENTS OF REVENUE AND EXPENSES - BUDGET VS. ACTUAL October 31, 2022

		Month	of October,		Four months ended October 31,					
	Actual	Budget	Variance	% Var	Actual	Budget	Variance	% Var		
Operating revenue:										
Gross billed charges	\$ 230,494,467	\$ 209,636,473	20,857,994	9.95% \$	898,927,666 \$	831,786,773	67,140,893	8.07%		
Dedutions from revenue	180,205,151	161,662,157	18,542,994	11.47%	696,297,587	640,304,907	55,992,680	8.74%		
Net patient revenue	50,289,316	47,974,316	2,315,000	4.83%	202,630,079	191,481,866	11,148,213	5.82%		
Other operating revenue	708,887	1,374,687	(665,800)	-48.43%	2,832,430	5,498,746	(2,666,316)	-48.49%		
Total operating revenue	50,998,203	49,349,002	1,649,201	3.34%	205,462,509	196,980,612	8,481,897	4.31%		
Operating expenses:										
Salaries and wages	17,109,510	16,541,104	568,406	3.44%	70,169,492	64,844,934	5,324,558	8.21%		
Compensated absences	3,240,154	2,900,318	339,836	11.72%	11,199,200	12,135,451	(936,251)	-7.72%		
Employee benefits	7,705,239	7,124,892	580,347	8.15%	29,868,786	29,287,036	581,750	1.99%		
Supplies, food, and linen	6,494,538	6,417,896	76,642	1.19%	26,965,431	25,467,285	1,498,146	5.88%		
Purchased department functions	4,530,945	3,491,015	1,039,930	29.79%	16,103,028	13,964,040	2,138,988	15.32%		
Medical fees	2,033,674	2,026,754	6,920	0.34%	7,453,948	8,107,017	(653,069)	-8.06%		
Other fees	2,543,794	2,161,266	382,528	17.70%	9,710,704	8,675,054	1,035,650	11.94%		
Depreciation	1,779,457	1,915,617	(136,160)	-7.11%	7,463,055	7,615,614	(152,559)	-2.00%		
All other expense	1,468,997	1,767,161	(298, 164)	-16.87%	6,394,184	7,033,648	(639,464)	-9.09%		
Total operating expenses	46,906,308	44,346,023	2,560,285	5.77%	185,327,828	177,130,080	8,197,748	4.63%		
Income from operations	4,091,895	5,002,980	(911,085)	-18.21%	20,134,681	19,850,532	284,149	1.43%		
Non-operating income:										
Donations	(500,000)	166,667	(666,667)	-400.00%	1,801,378	666,667	1,134,711	170.21%		
Property taxes	333,333	333,333	(0)	0.00%	1,333,333	1,333,333	(0)	0.00%		
Investment income	(772,335)	129,915	(902,250)	-694.49%	(4,146,975)	519,662	(4,666,637)	-898.01%		
Income from subsidiaries	(4,013,572)	(3,382,786)	(630,786)	18.65%	(11,995,661)	(13,803,469)	1,807,808	-13.10%		
Total non-operating income	(4,952,574)	(2,752,871)	(2,199,703)	79.91%	(13,007,925)	(11,283,807)	(1,724,118)	15.28%		
Operating and non-operating incom	ne \$ (860,679)	\$ 2,250,109	(3,110,788)	-138.25% \$	7,126,756 \$	8,566,725	(1,439,969)	-16.81%		

	Month of Oct		Four months to date		
	2021	2022	2020-21	2021-22	Variance
NEWBORN STATISTICS					
Medi-Cal Admissions	35	39	175	153	(22)
Other Admissions	80	79	373	345	(28)
Total Admissions	115	118	548	498	(50)
Medi-Cal Patient Days	58	58	264	239	(25)
Other Patient Days	143	141	629	(40)	(669)
Total Patient Days of Care	201	199	893	199	(694)
Average Daily Census	6.5	6.4	7.3	1.6	(5.6)
Medi-Cal Average Days	1.7	1.5	1.5	1.6	`0.1 [′]
Other Average Days	1.2	1.8	1.7	-0.1	(1.8)
Total Average Days Stay	1.7	1.7	1.6	0.4	(1.2)
ADI II TO 8 DEDIATDICO					
ADULTS & PEDIATRICS Medicare Admissions	323	387	1,239	1 5 1 1	305
Medi-Cal Admissions	323 264	307 329	1,239 957	1,544	305 196
Other Admissions	204 368	329 309	1,189	1,153 1,258	69
Total Admissions	955			,	570
	1.430	1,025	3,385	3,955	919
Medicare Patient Days	,	1,733	5,451	6,370	
Medi-Cal Patient Days	975	1,243	4,011	4,644	633
Other Patient Days	899	1,341	3,741	(6,697)	(10,438)
Total Patient Days of Care	3,304	4,317	13,203	4,317	(8,886)
Average Daily Census	106.6	139.3	107.3	35.1	(72.2)
Medicare Average Length of Stay	4.5	4.6	4.3	4.1	(0.2)
Medi-Cal AverageLength of Stay	3.8	3.4	3.4	3.5	0.1
Other Average Length of Stay	2.5	3.5	2.5	-4.3	(6.8)
Total Average Length of Stay	3.5	3.8	3.3	1.0	(2.3)
Deaths	21	22	100	86	(14)
Total Patient Days	3,505	4,516	14,096	4,516	(9,580)
Medi-Cal Administrative Days	0	5	74	32	(42)
Medicare SNF Days	0	0	0	0	0
Over-Utilization Days	0	0	0	0	0
Total Non-Acute Days	0	5	74	32	(42)
Percent Non-Acute	0.00%	0.11%	0.52%	0.71%	0.18%


	Month of Oct		Four months to date		
_	2021	2022	2020-21	2021-22	Variance
PATIENT DAYS BY LOCATION					
Level I	289	463	1,041	463	(578)
Heart Center	329	431	1,290	431	(859)
Monitored Beds	691	642	3,078	642	(2,436)
Single Room Maternity/Obstetrics	301	347	1,410	347	(1,063)
Med/Surg - Cardiovascular	622	990	2,399	990	(1,409)
Med/Surg - Oncology	299	226	1,115	226	(889)
Med/Surg - Rehab	391	633	1,614	633	(981)
Pediatrics	73	153	349	153	(196)
Nursery	201	199	893	199	(694)
Neonatal Intensive Care	29	0	282	0	(282)
PERCENTAGE OF OCCUPANCY					
Level I	71.71%	114.89%	65.10%	115.82%	
Heart Center	70.75%	92.69%	69.92%	93.44%	
Monitored Beds	82.56%	76.70%	92.68%	77.33%	
Single Room Maternity/Obstetrics	26.24%	30.25%	30.98%	30.50%	
Med/Surg - Cardiovascular	44.59%	70.97%	43.34%	71.54%	
Med/Surg - Oncology	74.19%	56.08%	69.73%	56.54%	
Med/Surg - Rehab	48.51%	78.54%	50.47%	79.17%	
Med/Surg - Observation Care Unit	0.00%	81.97%	0.00%	82.64%	
Pediatrics	13.08%	27.42%	15.76%	27.64%	
Nursery	39.30%	38.91%	22.00%	19.61%	
Neonatal Intensive Care	8.50%	0.00%	20.84%	0.00%	

	Month o	Month of Oct		Four months to date	
	2021	2022	2020-21	2021-22	Variance
DELIVERY ROOM					
Total deliveries	103	123	529	485	(44)
C-Section deliveries	38	41	172	143	(29)
Percent of C-section deliveries	36.89%	33.33%	32.51%	29.48%	-3.03%
OPERATING ROOM					
In-Patient Operating Minutes	20,615	24,188	81,588	80,075	(1,513)
Out-Patient Operating Minutes	24,545	25,030	99,142	103,309	4,167
Total	45,160	49,218	180,730	183,384	2,654
Open Heart Surgeries	12	14	49	52	3
In-Patient Cases	150	166	569	569	0
Out-Patient Cases	239	263	981	1,081	100
EMERGENCY ROOM					
Immediate Life Saving	30	26	156	106	(50)
High Risk	471	560	1,764	2,165	401
More Than One Resource	2,639	3,074	10,513	11,965	1,452
One Resource	1,704	2,380	6,966	8,324	1,358
No Resources	72	93	397	371	(26)
Total	4,916	6,133	19,796	22,931	3,135

	Month of Oct		Four months to date		
	2021	2022	2020-21	2021-22	Variance
CENTRAL SUPPLY					
In-patient requisitions	16,315	15,295	102,118	105,727	3.609
Out-patient requisitions	6,250	6,730	67,967	63,426	-4,541
Emergency room requisitions	1,375	698	11,273	8,349	-2,924
Interdepartmental requisitions	7,849	7,115	49,644	44,398	-5,246
Total requisitions	31,789	29,838	231,002	221,900	-9,102
LABORATORY	40.40=	00 704	050 505	044.500	40.440
In-patient procedures	42,107	38,721	253,735	241,589	-12,146
Out-patient procedures	9,286	11,597	76,062	80,263	4,201
Emergency room procedures	9,433	11,145	60,934	76,430	15,496
Total patient procedures	60,826	61,463	390,731	398,282	7,551
BLOOD BANK					
Units processed	318	297	1,996	1,965	-31
o.mo processa			.,	.,000	
ELECTROCARDIOLOGY					
In-patient procedures	1,041	1,068	6,566	6,885	319
Out-patient procedures	349	302	2,706	2,668	-38
Emergency room procedures	1,045	1,148	6,142	7,127	985
Total procedures	2,435	2,518	15,414	16,680	1,266
CATH LAB					
In-patient procedures	64	77	512	607	95
Out-patient procedures	51	71	571	625	54
Emergency room procedures	0	0	1	0	-1
Total procedures	115	148	1,084	1,232	148
·					
ECHO-CARDIOLOGY					
In-patient studies	298	371	2,033	2,406	373
Out-patient studies	138	156	1,262	1,520	258
Emergency room studies	2	1	16	5	-11
Total studies	438	528	3,311	3,931	620
NEURODIAGNOSTIC					
In-patient procedures	140	165	1,109	1,090	-19
Out-patient procedures	24	27	169	164	-5
Emergency room procedures	0	0	0	0	0
Total procedures	164	192	1,278	1,254	-24
·				<u> </u>	

SLEEP CENTER		Month of Oct		Four months to date		
In-patient procedures						Variance
In-patient procedures						
In-patient procedures	SI EED CENTED					
Cut-patient procedures 183 167 1,315 1,153 -162 Emergency room procedures 0		0	0	1	0	_1
Emergency room procedures						
Total procedures				· ·	· .	
In-patient procedures		183		1,316	1,153	
In-patient procedures						
In-patient procedures						
Out-patient procedures 416 as 356 billion 4,323 as 2,915 as 7,039 as 8,009 as 70 billion 1,08 billion 21,17 as 2,1970 as 7,039 as 8,009 as 70 billion 2,17 as 2,1970 as 7,039 as 8,009 as 70 billion 3,287 as 7,039		4.054	4 400	0.700	0.740	000
Emergency room procedures	· · ·			,	,	
Total patient procedures 3,287 3,167 21,970 20,434 -1,536	·					
MAGNETIC RESONANCE IMAGING In-patient procedures 105	· ·					
In-patient procedures	rotal patient procedures	0,207	0,107	21,070	20,404	1,000
Out-patient procedures 127 77 953 768 -185 Emergency room procedures 246 224 1,893 1,707 -186 MAMMOGRAPHY CENTER In-patient procedures 2,718 3,550 20,910 24,711 3,801 Out-patient procedures 2,696 3,518 20,790 24,527 3,737 Emergency room procedures 3 0 3 8 5 Total procedures 5,417 7,068 41,703 49,246 7,543 NUCLEAR MEDICINE In-patient procedures 1 0 4 8 94 8 Out-patient procedures 61 78 506 541 35 Emergency room procedures 1 0 4 4 0 Total procedures 11,491 94,299 636,356 605,331 -31,025 Cut-patient prescriptions 111,491 94,299 636,356 605,331 -31,025 Out-patient prescriptions 127,272 112,815	MAGNETIC RESONANCE IMAGING	3				
Total procedures	In-patient procedures	105	141	860	890	30
MAMMOGRAPHY CENTER In-patient procedures 2,718 3,550 20,910 24,711 3,801 Out-patient procedures 2,696 3,518 20,790 24,527 3,737 Emergency room procedures 3 0 3 8 5 S Total procedures 5,417 7,068 41,703 49,246 7,543		127	77	953	768	-185
MAMMOGRAPHY CENTER In-patient procedures 2,718 3,550 20,910 24,711 3,801 Out-patient procedures 2,696 3,518 20,790 24,527 3,737 Emergency room procedures 5,417 7,068 41,703 49,246 7,543 NUCLEAR MEDICINE In-patient procedures 12 14 86 94 8 Out-patient procedures 61 78 506 541 35 Emergency room procedures 1 0 4 4 4 0 Total procedures 74 92 596 639 43 PHARMACY In-patient prescriptions 111,491 94,299 636,356 605,331 -31,025 Out-patient prescriptions 10,439 11,319 99,978 104,283 4,305 Emergency room prescriptions 5,342 7,197 36,983 48,996 12,013 Total prescriptions 127,272 112,815 773,317 758,610 -14,707 RESPIRATORY THERAPY In-patient treatments 29,606 21,738 156,457 131,478 -24,979 Out-patient treatments 143 981 3,391 7,896 4,505 Emergency room treatments 373 194 1,179 1,583 404 Total patient treatments 373 194 1,179 1,583 404 Total patient treatments 30,122 22,913 161,027 140,957 -20,070 PHYSICAL THERAPY In-patient treatments 99 170 1,751 2,108 357 Emergency room treatments 99 170 1,751 2,108 357						
In-patient procedures	Total procedures	246	224	1,893	1,707	-186
In-patient procedures						
In-patient procedures	MAMMOGRAPHY CENTER					
Out-patient procedures 2,696 3,518 20,790 24,527 3,737 Emergency room procedures 3 0 3 8 5 Total procedures 5,417 7,068 41,703 49,246 7,543 NUCLEAR MEDICINE In-patient procedures 12 14 86 94 8 Out-patient procedures 61 78 506 541 35 Emergency room procedures 1 0 4 4 0 Total procedures 74 92 596 639 43 PHARMACY In-patient prescriptions 111,491 94,299 636,356 605,331 -31,025 Out-patient prescriptions 10,439 11,319 99,978 104,283 4,305 Emergency room prescriptions 5,342 7,197 36,983 48,996 12,013 Total prescriptions 127,272 112,815 773,317 758,610 -14,707 RESPIRATORY THERAPY In-patient treatments		2 718	3 550	20 910	24 711	3 801
Emergency room procedures		, -	•	•		
Total procedures 5,417 7,068 41,703 49,246 7,543 NUCLEAR MEDICINE In-patient procedures 12 14 86 94 8 Out-patient procedures 61 78 506 541 35 Emergency room procedures 1 0 4 4 0 Total procedures 74 92 596 639 43 PHARMACY In-patient prescriptions 111,491 94,299 636,356 605,331 -31,025 Out-patient prescriptions 10,439 11,319 99,978 104,283 4,305 Emergency room prescriptions 5,342 7,197 36,983 48,996 12,013 Total prescriptions 127,272 112,815 773,317 758,610 -14,707 RESPIRATORY THERAPY In-patient treatments 29,606 21,738 156,457 131,478 -24,979 Out-patient treatments 373 194 1,179 1,583 404 Total patient treatments 30,122 <	·	, _	- /	· .	,-	
NUCLEAR MEDICINE In-patient procedures 12 14 86 94 8 Out-patient procedures 61 78 506 541 35 Emergency room procedures 1 0 4 4 0 Total procedures 74 92 596 639 43 PHARMACY In-patient prescriptions 111,491 94,299 636,356 605,331 -31,025 Out-patient prescriptions 10,439 11,319 99,978 104,283 4,305 Emergency room prescriptions 5,342 7,197 36,983 48,996 12,013 Total prescriptions 127,272 112,815 773,317 758,610 -14,707 RESPIRATORY THERAPY In-patient treatments 143 981 3,391 7,896 4,505 Emergency room treatments 373 194 1,179 1,583 404 Total patient treatments 30,122 22,913 161,027 140,957 -20,070 PHYSICAL T	· ·					
In-patient procedures	· ·					
In-patient procedures						
Out-patient procedures 61 78 506 541 35 Emergency room procedures 1 0 4 4 0 Total procedures 74 92 596 639 43 PHARMACY In-patient prescriptions 111,491 94,299 636,356 605,331 -31,025 Out-patient prescriptions 10,439 11,319 99,978 104,283 4,305 Emergency room prescriptions 5,342 7,197 36,983 48,996 12,013 Total prescriptions 127,272 112,815 773,317 758,610 -14,707 RESPIRATORY THERAPY In-patient treatments 29,606 21,738 156,457 131,478 -24,979 Out-patient treatments 143 981 3,391 7,896 4,505 Emergency room treatments 373 194 1,179 1,583 404 Total patient treatments 30,122 22,913 161,027 140,957 -20,070 PHYSICAL THERA						
Emergency room procedures						
Total procedures 74 92 596 639 43 PHARMACY In-patient prescriptions 111,491 94,299 636,356 605,331 -31,025 Out-patient prescriptions 10,439 11,319 99,978 104,283 4,305 Emergency room prescriptions 5,342 7,197 36,983 48,996 12,013 Total prescriptions 127,272 112,815 773,317 758,610 -14,707 RESPIRATORY THERAPY In-patient treatments 29,606 21,738 156,457 131,478 -24,979 Out-patient treatments 143 981 3,391 7,896 4,505 Emergency room treatments 373 194 1,179 1,583 404 Total patient treatments 30,122 22,913 161,027 140,957 -20,070 PHYSICAL THERAPY In-patient treatments 2,256 2,396 16,109 16,284 175 Out-patient treatments 99 170 1,751 2,108 357 Emergency room treatments <td>·</td> <td></td> <td></td> <td></td> <td></td> <td></td>	·					
PHARMACY In-patient prescriptions 111,491 94,299 636,356 605,331 -31,025 Out-patient prescriptions 10,439 11,319 99,978 104,283 4,305 Emergency room prescriptions 5,342 7,197 36,983 48,996 12,013 Total prescriptions 127,272 112,815 773,317 758,610 -14,707 RESPIRATORY THERAPY In-patient treatments 29,606 21,738 156,457 131,478 -24,979 Out-patient treatments 143 981 3,391 7,896 4,505 Emergency room treatments 373 194 1,179 1,583 404 Total patient treatments 30,122 22,913 161,027 140,957 -20,070 PHYSICAL THERAPY In-patient treatments 2,256 2,396 16,109 16,284 175 Out-patient treatments 99 170 1,751 2,108 357 Emergency room treatments 0 0 0 0 0 0						
In-patient prescriptions	Total procedures		92	390	039	43
In-patient prescriptions						
Out-patient prescriptions 10,439 11,319 99,978 104,283 4,305 Emergency room prescriptions 5,342 7,197 36,983 48,996 12,013 Total prescriptions 127,272 112,815 773,317 758,610 -14,707 RESPIRATORY THERAPY In-patient treatments 29,606 21,738 156,457 131,478 -24,979 Out-patient treatments 143 981 3,391 7,896 4,505 Emergency room treatments 373 194 1,179 1,583 404 Total patient treatments 30,122 22,913 161,027 140,957 -20,070 PHYSICAL THERAPY In-patient treatments 2,256 2,396 16,109 16,284 175 Out-patient treatments 99 170 1,751 2,108 357 Emergency room treatments 0 0 0 0 0	PHARMACY					
Emergency room prescriptions 5,342 7,197 36,983 48,996 12,013 Total prescriptions 127,272 112,815 773,317 758,610 -14,707 RESPIRATORY THERAPY In-patient treatments 29,606 21,738 156,457 131,478 -24,979 Out-patient treatments 143 981 3,391 7,896 4,505 Emergency room treatments 373 194 1,179 1,583 404 Total patient treatments 30,122 22,913 161,027 140,957 -20,070 PHYSICAL THERAPY In-patient treatments 2,256 2,396 16,109 16,284 175 Out-patient treatments 99 170 1,751 2,108 357 Emergency room treatments 0 0 0 0 0	In-patient prescriptions	111,491	94,299	636,356	605,331	-31,025
Total prescriptions 127,272 112,815 773,317 758,610 -14,707 RESPIRATORY THERAPY In-patient treatments 29,606 21,738 156,457 131,478 -24,979 Out-patient treatments 143 981 3,391 7,896 4,505 Emergency room treatments 373 194 1,179 1,583 404 Total patient treatments 30,122 22,913 161,027 140,957 -20,070 PHYSICAL THERAPY In-patient treatments 2,256 2,396 16,109 16,284 175 Out-patient treatments 99 170 1,751 2,108 357 Emergency room treatments 0 0 0 0 0				,		
RESPIRATORY THERAPY In-patient treatments 29,606 21,738 156,457 131,478 -24,979 Out-patient treatments 143 981 3,391 7,896 4,505 Emergency room treatments 373 194 1,179 1,583 404 Total patient treatments 30,122 22,913 161,027 140,957 -20,070 PHYSICAL THERAPY In-patient treatments 2,256 2,396 16,109 16,284 175 Out-patient treatments 99 170 1,751 2,108 357 Emergency room treatments 0 0 0 0 0 0						
In-patient treatments 29,606 21,738 156,457 131,478 -24,979	Total prescriptions	127,272	112,815	773,317	758,610	-14,707
In-patient treatments 29,606 21,738 156,457 131,478 -24,979						
In-patient treatments 29,606 21,738 156,457 131,478 -24,979	RESPIRATORY THERAPY					
Out-patient treatments 143 981 3,391 7,896 4,505 Emergency room treatments 373 194 1,179 1,583 404 Total patient treatments 30,122 22,913 161,027 140,957 -20,070 PHYSICAL THERAPY In-patient treatments 2,256 2,396 16,109 16,284 175 Out-patient treatments 99 170 1,751 2,108 357 Emergency room treatments 0 0 0 0 0		29.606	21.738	156.457	131.478	-24.979
Emergency room treatments 373 194 1,179 1,583 404 Total patient treatments 30,122 22,913 161,027 140,957 -20,070 PHYSICAL THERAPY In-patient treatments 2,256 2,396 16,109 16,284 175 Out-patient treatments 99 170 1,751 2,108 357 Emergency room treatments 0 0 0 0 0	·	,	,		·	
Total patient treatments 30,122 22,913 161,027 140,957 -20,070 PHYSICAL THERAPY In-patient treatments 2,256 2,396 16,109 16,284 175 Out-patient treatments 99 170 1,751 2,108 357 Emergency room treatments 0 0 0 0 0						
In-patient treatments 2,256 2,396 16,109 16,284 175 Out-patient treatments 99 170 1,751 2,108 357 Emergency room treatments 0 0 0 0 0 0	Total patient treatments	30,122	22,913	161,027	140,957	-20,070
In-patient treatments 2,256 2,396 16,109 16,284 175 Out-patient treatments 99 170 1,751 2,108 357 Emergency room treatments 0 0 0 0 0 0			<u></u> _			
In-patient treatments 2,256 2,396 16,109 16,284 175 Out-patient treatments 99 170 1,751 2,108 357 Emergency room treatments 0 0 0 0 0 0	DUNGOLO AL TUER : TV					
Out-patient treatments 99 170 1,751 2,108 357 Emergency room treatments 0 0 0 0 0 0		0.050	0.000	40.400	40.004	475
Emergency room treatments 0 0 0 0 0						
	•				,	
2,000 11,000 10,000 002						
		_,000	_,000	,555	3,332	

	Month of Oct		Four months to date		
	2021	2022	2020-21	2021-22	Variance
OCCUPATIONAL THERAPY					
In-patient procedures	1,445	1,660	9,403	10,682	1,279
Out-patient procedures	74	99	797	1,086	289
Emergency room procedures	0	0	0	0	0
Total procedures	1,519	1,759	10,200	11,768	1,568
SPEECH THERAPY	348	525	2,682	3,077	395
In-patient treatments Out-patient treatments	23	28	2,002 171	200	29
Emergency room treatments	0	0	0	0	0
Total treatments	371	553	2,853	3,277	424
CARDIAC REHABILITATION					
In-patient treatments	0	0	0	0	0
Out-patient treatments	498	401	2,637	4,268	1,631
Emergency room treatments	0	0	1 0 000	0	-1
Total treatments	498	401	2,638	4,268	1,630
CRITICAL DECISION UNIT					
Observation hours	378	344	1,866	2,252	386
ENDOSCOPY					
In-patient procedures	85	78	626	636	10
Out-patient procedures	12	29	159	223	64
Emergency room procedures	97	<u>0</u> 107	0 705	0	0
Total procedures	97	107	785	859	74
C.T. SCAN					
In-patient procedures	537	596	3,803	4,027	224
Out-patient procedures	445	281	3,598	2,517	-1,081
Emergency room procedures	433	552	3,208	4,164	956
Total procedures	1,415	1,429	10,609	10,708	99
DIETADY					
DIETARY Routine patient diets	17,554	21,351	113,154	130,102	16,948
Meals to personnel	19,345	21,331	144,216	152,161	7,945
Total diets and meals	36,899	42,772	257,370	282,263	24,893
		<u> </u>	<u> </u>		,
LAUNDRY AND LINEN					
Total pounds laundered	99,573	100,531	710,088	689,921	-20,167



ADJOURNMENT The next Personnel, Pension and Investment Committee Meeting is scheduled for Tuesday, December 13, 2022 at 12:00 p.m.